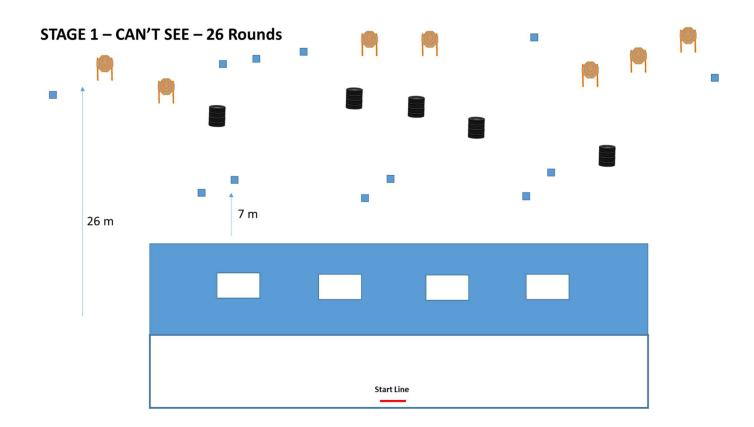






Type of Course	Long
Targets (type & number)	7 IPSC Mini target and 12 IPSC Mini Rifle Metal Plates.
Minimum number of rounds	26
Max Stage Points	130
The rifle ready condition	Option 1
Start position	Standing erect inside area "A", as demonstrated
Start	Audible signal
Procedure	On start signal, engage the targets from within the defined
	shooting area.



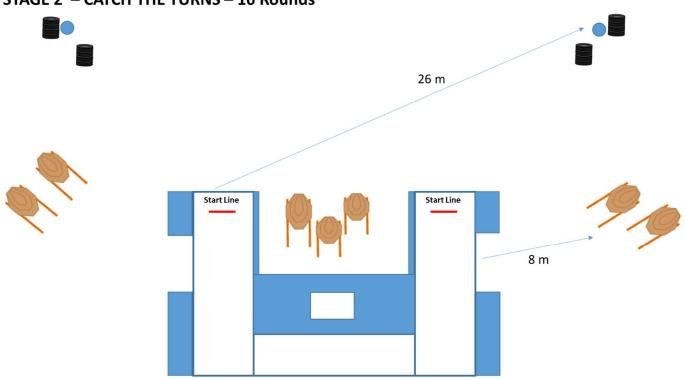






Type of Course	Medium
Targets (type & number)	7 IPSC mini targets and 2 IPSC Metal Plates
Minimum number of rounds	16
Max Stage Points	80
The rifle ready condition	Option 1
Start position	Standing erect inside area "A", with the gun held naturally in the
Start position	strong hand only, barrel parallel to the ground, as demonstrated
Start	Audible signal.
Procedure	On start signal, engage the targets from within the defined
	shooting area.

STAGE 2 - CATCH THE TURNS - 16 Rounds

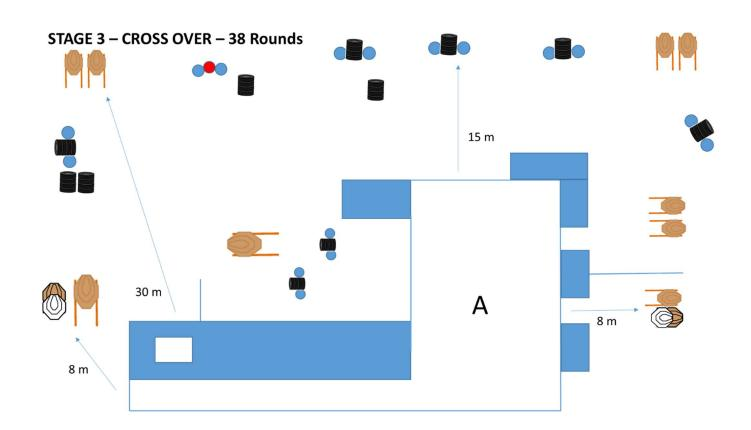








Type of Course	Long
Targets (type & number)	11 IPSC target 16 IPSC Metal Plates and 1 Noshoot.
Minimum number of rounds	38
Max Stage Points	190
The rifle ready condition	Option 1
Start position	Standing erect inside area "A", as demonstrated
Start	Audible signal.
Procedure	On start signal, engage the targets from within the defined
	shooting area.



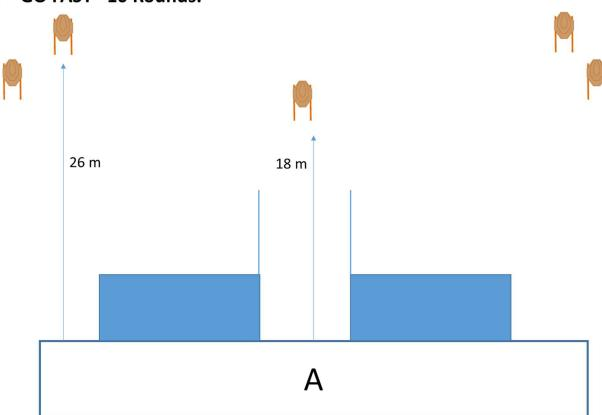






Type of Course	Short
Targets (type & number)	5 IPSC Mini Target
Minimum number of rounds	10
Max Stage Points	50
The rifle ready condition	Option 1
Start position	Standing erect inside area "A", as demonstrated
Start	Audible signal.
Procedure	On start signal, engage the targets from within the defined shooting area.

Pista 4 – GO FAST– 10 Rounds.

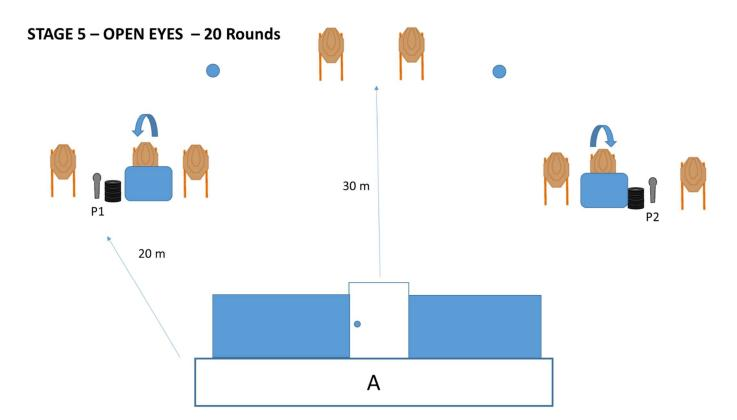








Type of Course	Medium
Targets (type & number)	8 IPSC target, 2 IPSC minitargets and 2 IPSC poppers
Minimum number of rounds	20
Max Stage Points	100
The rifle ready condition	Option 1
Start position	Standing erect inside area "A", as demonstrated
Start	Audible signal.
Procedure	On start signal, engage the targets from within the defined shooting area. P1 and P2 starts the swingers and it remain visible when at rest.



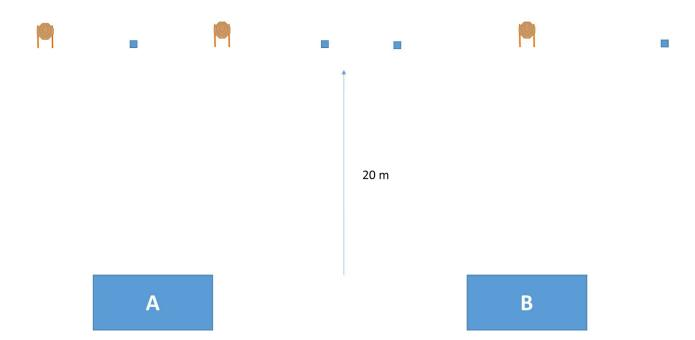






Type of Course	Short
Targets (type & number)	3 IPSC Micro Target, 4 IPSC Mini Rifle Metal Plates.
Minimum number of rounds	10
Max Stage Points	50
The rifle ready condition	Option 1
Start position	Standing erect inside area "A" or "B", as demonstrated
Start	Audible signal.
<u>.</u>	On start signal, engage the targets from within the defined
Procedure	shooting area, Micro Targets must to be engaged from box "A",
	Mini Rifle Metal Plates must to be engaged from box "B".

Pista 6 - Micros- 10 Rounds



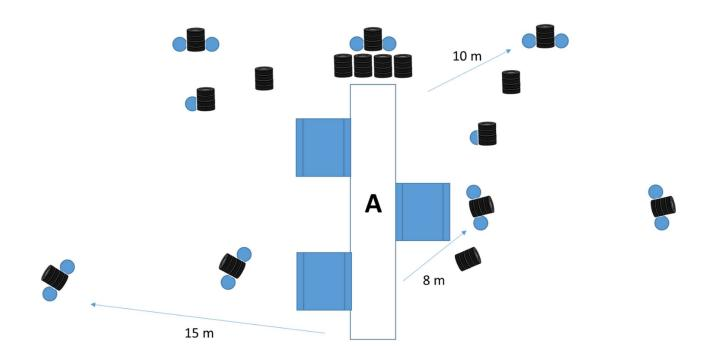






Type of Course	Medium
Targets (type & number)	16 IPSC Metal plates
Minimum number of rounds	16
Max Stage Points	80
The rifle ready condition	Option 1.
Start position	Standing erect inside area "A", as demonstrated
Start	Audible signal.
Procedure	On start signal, engage the targets from within the defined shooting area.

Pista 7 – Be fast – 16 Rounds

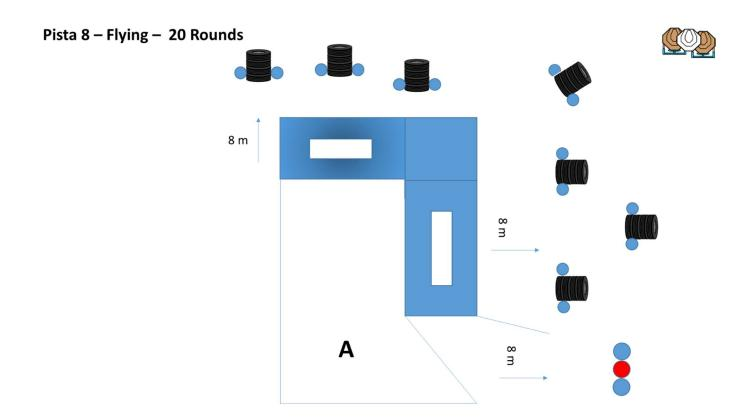








Type of Course	Medium
Targets (type & number)	2 IPSC target, 16 IPSC Metal plates and 2 Noshoots
Minimum number of rounds	20
Max Stage Points	100
The rifle ready condition	Option 1
Start position	Standing erect inside area A, as demonstrated
Start	Audible signal.
Procedure	On start signal, engage the targets from within the defined shooting area



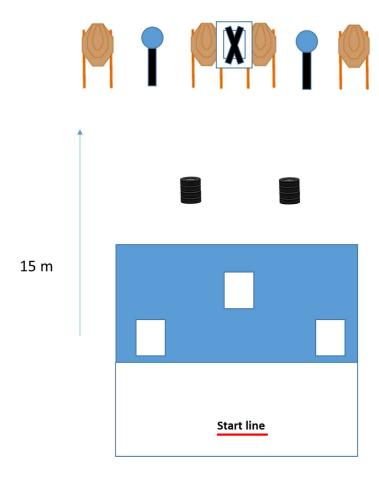






Type of Course	Short
Targets (type & number)	4 IPSC Mini target, 2 IPSC Metal Plates and 1 Noshoot
Minimum number of rounds	10
Max Stage Points	50
The rifle ready condition	Option 1
Start position	Standing erect with toes of both feet touching Start Line, as demonstrated
Start	Audible signal.
Procedure	On start signal, engage the targets from within the defined shooting area

Pista 9 - Be Careful - 10 Rounds



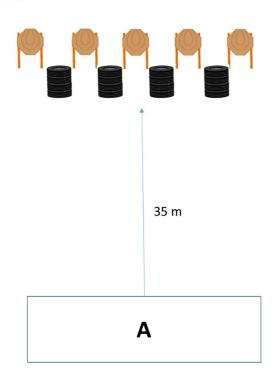






Type of Course	Short
Targets (type & number)	5 IPSC Micro targets
Minimum number of rounds	10
Max Stage Points	50
The rifle ready condition	Option 1
Start position	Standing erect inside area "A", with the gun held naturally in the
	weak hand only, as demonstrated
Start	Audible signal.
Procedure	On start signal, engage the targets from within the defined
	shooting area.

STAGE 10 - Be cool - 10 Rounds



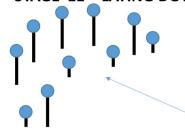






Type of Course	Short
Targets (type & number)	10 IPSC Metal plates
Minimum number of rounds	10
Max Stage Points	50
The rifle ready condition	Option 1.
Start position	Inside area A, as demonstrated
Start	Audible signal.
Procedure	On start signal, engage the targets from within the defined shooting area

STAGE 11 - LAYING DOWN - 10 Rounds









Type of Course	Short
Targets (type & number)	5 IPSC Micro target
Minimum number of rounds	10
Max Stage Points	55
The rifle ready condition	Option 1
Start position	Standing erect inside area "A", as demonstrated
Start	Audible signal.
Procedure	On start signal, engage the targets from within the defined shooting area

Pista 12 - Micro - 10 Rounds

