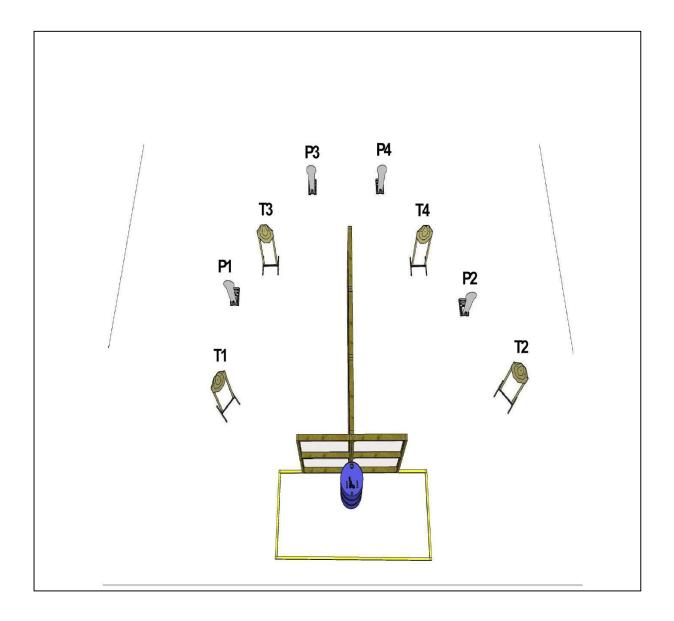


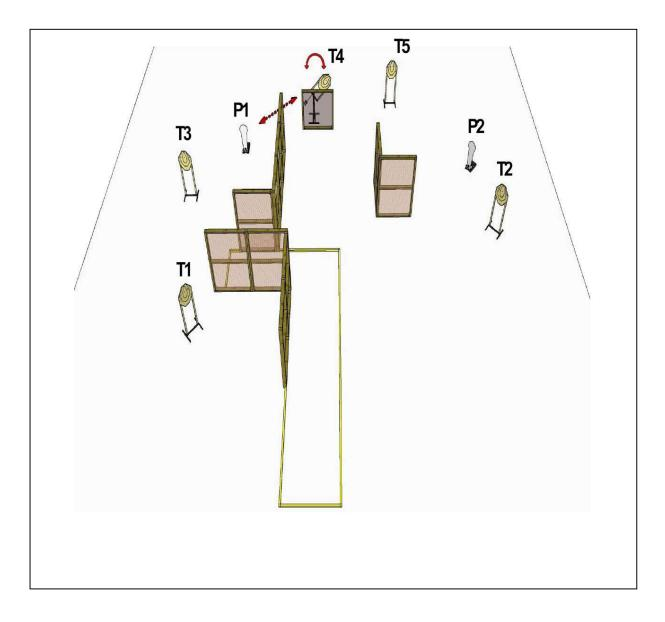
I ETAPA DO XXXIV CAMP. BRA. E OPEN INTER. DE IPSC HANDGUN 2021

STAGES

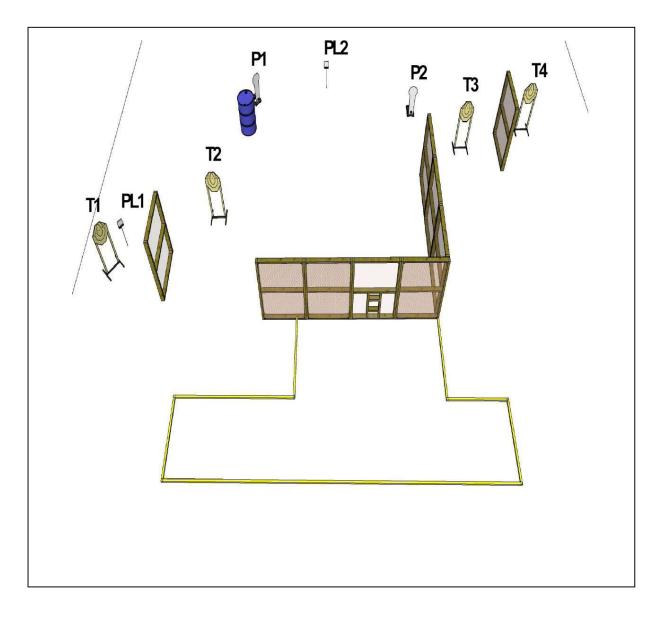
· · · · · · · · · · · · · · · · · · ·		
Short Course	12	4,29%
Short Course	12	4,29%
Short Course	12	4,29%
Long Course	30	10,71%
Medium Course	24	8,57%
Medium Course	23	8,21%
Short Course	12	4,29%
Medium Course	22	7,85%
Medium Course	24	8,57%
Short Course	12	4,29%
Short Course	11	3,93%
Medium Course	22	7,85%
Short Course	12	4,29%
Short Course	12	4,29%
Short Course	10	3,57%
STAGE 16 Long Course		10,71%
TOTAL		
	Short CourseShort CourseLong CourseMedium CourseMedium CourseShort CourseMedium CourseShort Course	Short Course12Short Course12Long Course30Medium Course24Medium Course23Short Course12Medium Course22Medium Course24Short Course12Medium Course24Short Course12Medium Course24Short Course12Short Course12Short Course12Short Course12Short Course12Short Course12Short Course12Short Course12Short Course12Short Course10Long Course30



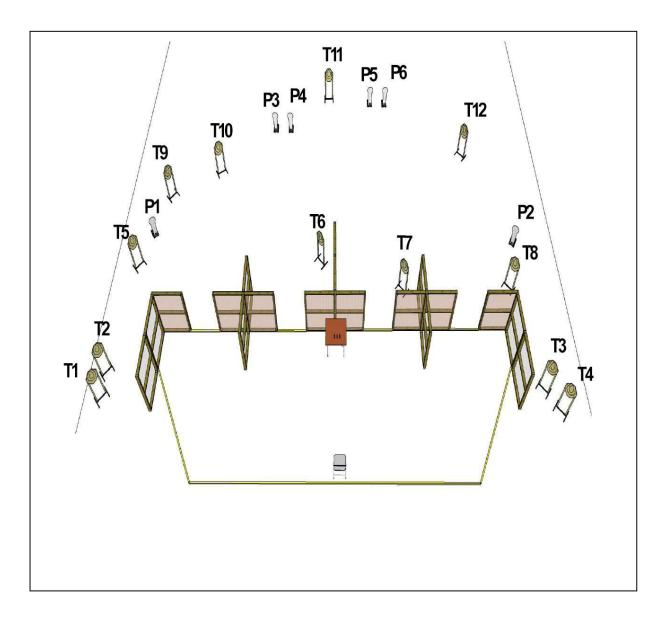
COF	Short Course	Short Course					
Targota	IPSC Targets	IPSC Mini-Targets	IPSC Poppers	IPSC Mini-Poppers	IPSC Metal Plates		
Targets	4	-	-	4	-		
Rounds to	1	12 Max					
be Scored	1	.2	points	60			
Gun ready Condition	Handgun Load	Handgun Loaded placed on the mark					
Start Position	Standing anyw	ere in area					
Start Signal	Audible signal	Audible signal					
Procedure	At the start sig	At the start signal engage targets					
Remarks	Strong hand or	nly					



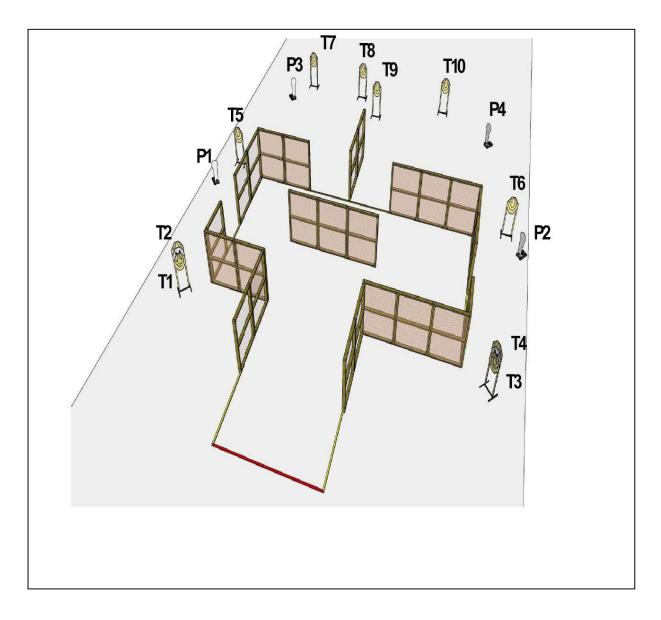
COF	Short Course	Short Course					
Targota	IPSC Targets	IPSC Mini-Targets	IPSC Poppers	IPSC Mini-Poppers	IPSC Metal Plates		
Targets	5	-	-	2	-		
Rounds to		12		<u> </u>			
be Scored	1	2	points	60			
Gun ready Condition							
Start Position	Standing anyw	ere in area					
Start Signal	Audible signal						
Procedure	At the start sig	At the start signal engage targets					
Remarks	IPSC popper P2	L activates mov	ing target T4 as	indicated. Targe	et stays visible.		



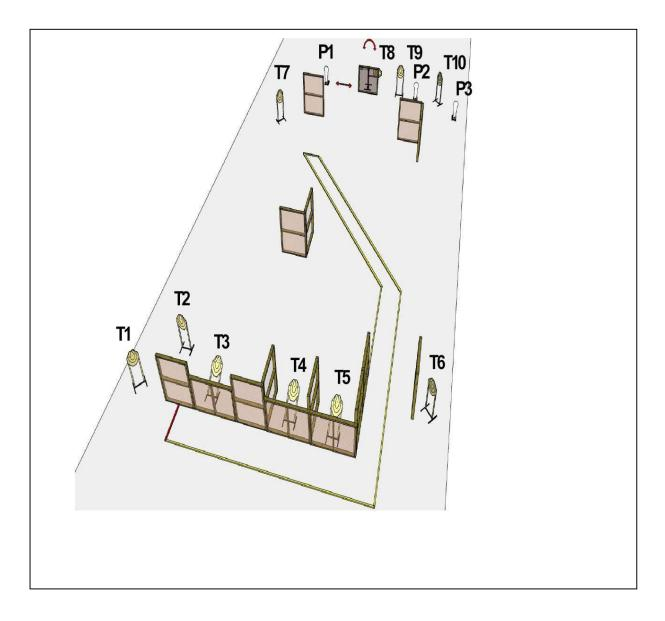
COF	Short Course	STAGE 3					
Targets	IPSC Targets	IPSC Mini-Targets	IPSC Poppers	IPSC Mini-Poppers	IPSC Metal Plates		
laigets	4	-	-	2	2		
Rounds to	1	2	Max	60			
be Scored	-	.2	points				
Gun ready Condition							
Start Position	Standing anyw	vere in area					
Start Signal	Audible signal	Audible signal					
Procedure	At the start sig	At the start signal engage targets					
Remarks							



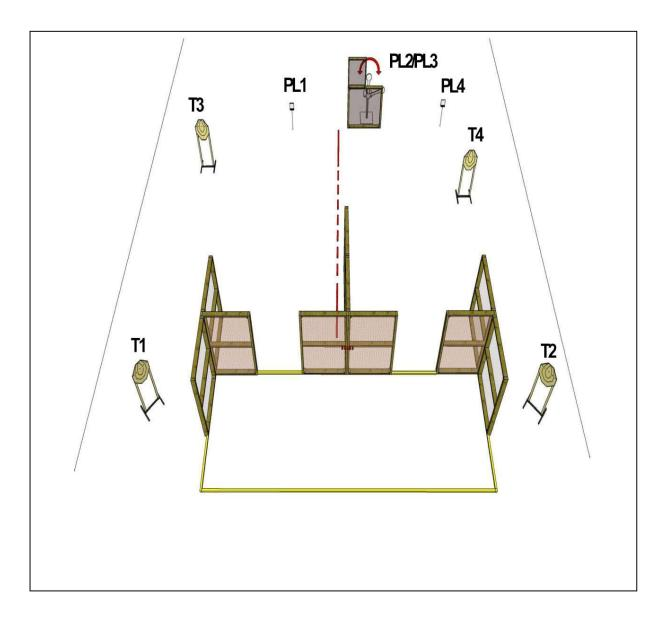
COF	Long Course				STAGE 4		
Targets	IPSC Targets	IPSC Mini-Targets	IPSC Poppers	IPSC Mini-Poppers	IPSC Metal Plates		
Targets	12	-	-	6	-		
Rounds to	2	0	Max	150			
be Scored		0	points				
Gun ready Condition	Chamber and I	Chamber and Magwell empty, holstered, all magazines on the table					
Start Position	Sitting on the o	chair, as demon	strated by RO				
Start Signal	Audible signal						
Procedure	At the start sig	At the start signal engage targets					
Remarks							



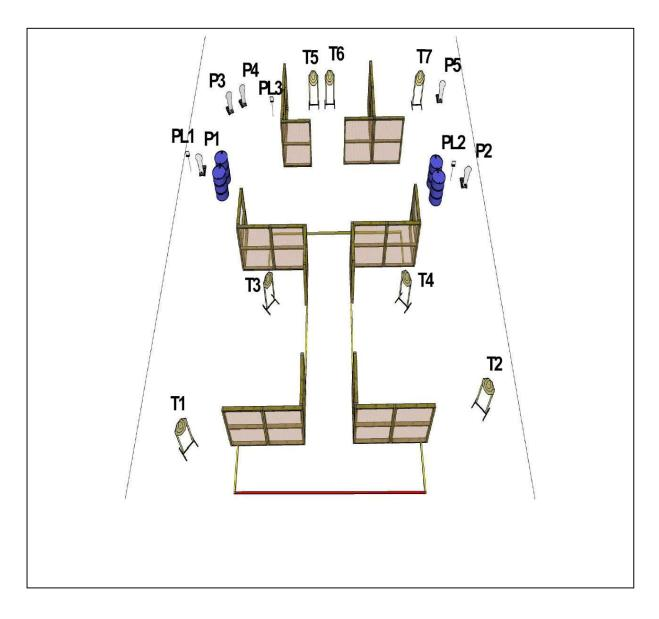
COF	Medium Cour	STAGE 5					
					5		
Targets	IPSC Targets	IPSC Mini-Targets	IPSC Poppers	IPSC Mini-Poppers	IPSC Metal Plates		
Taigets	10	-	-	4	-		
Rounds to		24	Max	1.	20		
be Scored		24	points		20		
Gun ready Condition							
Start Position	Standing in ar	ea on mark					
Start Signal	Audible signal	Audible signal					
Procedure	At the start sig	At the start signal engage targets					
Remarks							



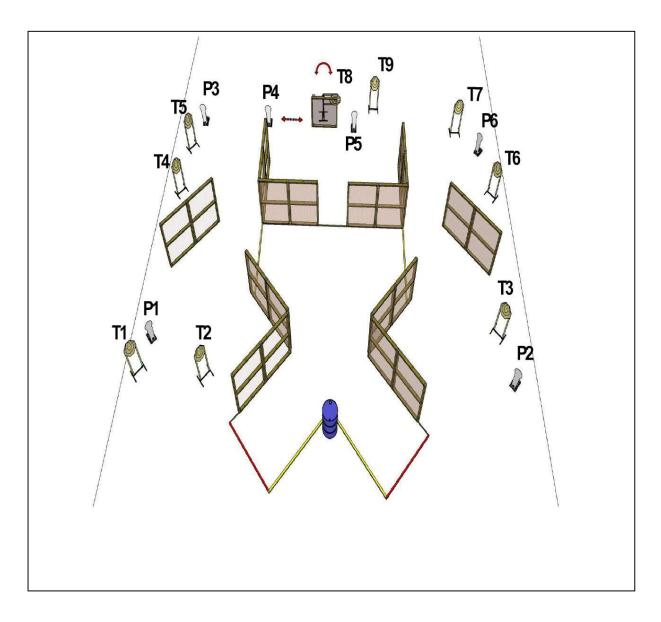
COF	Medium Course				STAGE		
					6		
Targets	IPSC Targets	IPSC Mini-Targets	IPSC Poppers	IPSC Mini-Poppers	IPSC Metal Plates		
Targets	10	-	-	3	-		
Rounds to	-	23	Max	115			
be Scored	2	15	points				
Gun ready Condition							
Start Position	Standing in are	ea on mark					
Start Signal	Audible signal						
Procedure	At the start sig	At the start signal engage targets					
Remarks	IPSC popper P	1 activate movir	ng target T8 as	indicated. Targe	t stay visible.		



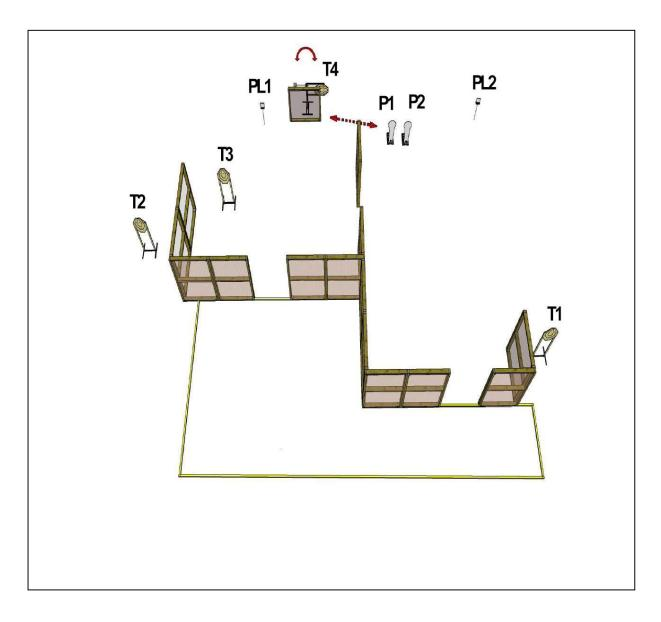
COF	Short Course				STAGE 7		
Targata	IPSC Targets	IPSC Mini-Targets	IPSC Poppers	IPSC Mini-Poppers	IPSC Metal Plates		
Targets	4	-	-	-	4		
Rounds to	1	12		<u> </u>			
be Scored	-	12	points	60			
Gun ready Condition							
Start Position	Standing anyw	here in area					
Start Signal	Audible signal						
Procedure	At the start sig	At the start signal engage targets					
Remarks	Pulling handle	activates swing	ing targets PL2	/PL3. Targets sta	ays visible.		



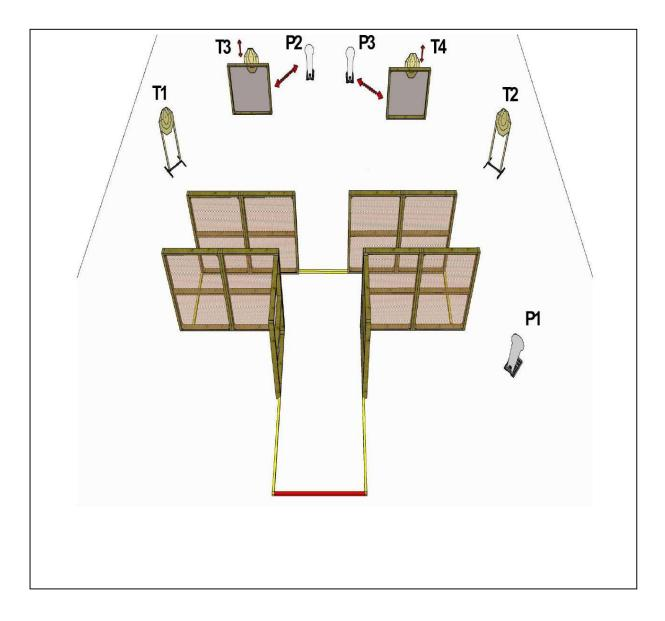
COF	Medium Cour	STAGE 8					
Targets	IPSC Targets	IPSC Mini-Targets	IPSC Poppers	IPSC Mini-Poppers	IPSC Metal Plates		
Taigets	7	-	-	5	3		
Rounds to		22	Max	1.	10		
be Scored	· · · · · · · · · · · · · · · · · · ·	22	points	110			
Gun ready Condition							
Start Position	Standing in ar	ea on mark					
Start Signal	Audible signal	Audible signal					
Procedure	At the start sig	At the start signal engage targets					
Remarks							



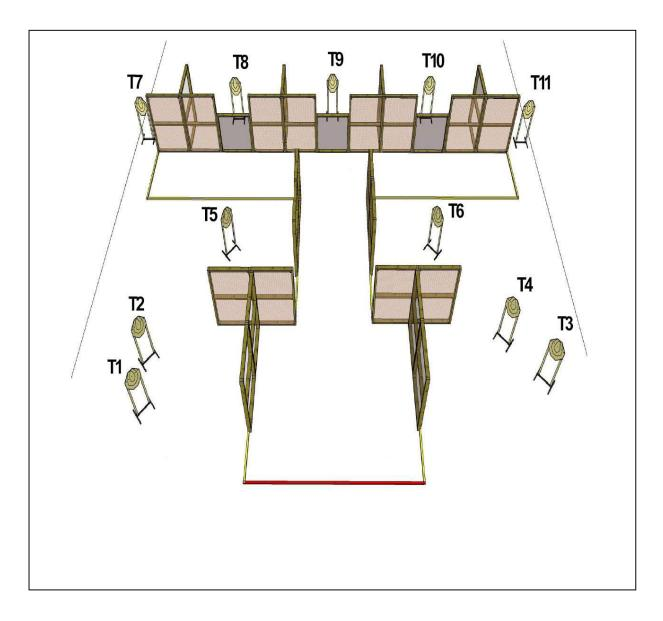
COF	Medium Course				STAGE		
					9		
Targata	IPSC Targets	IPSC Mini-Targets	IPSC Poppers	IPSC Mini-Poppers	IPSC Metal Plates		
Targets	9	-	-	6	-		
Rounds to	-	24	Max	120			
be Scored	2	.4	points				
Gun ready Condition							
Start Position	Standing in are	ea on mark, left	or right. Heels	touching the ma	ırk.		
Start Signal	Audible signal	Audible signal					
Procedure	At the start sig	At the start signal engage targets					
Remarks	IPSC popper P	4 activates mov	ing target T8 as	indicated. Targe	et stays visible.		



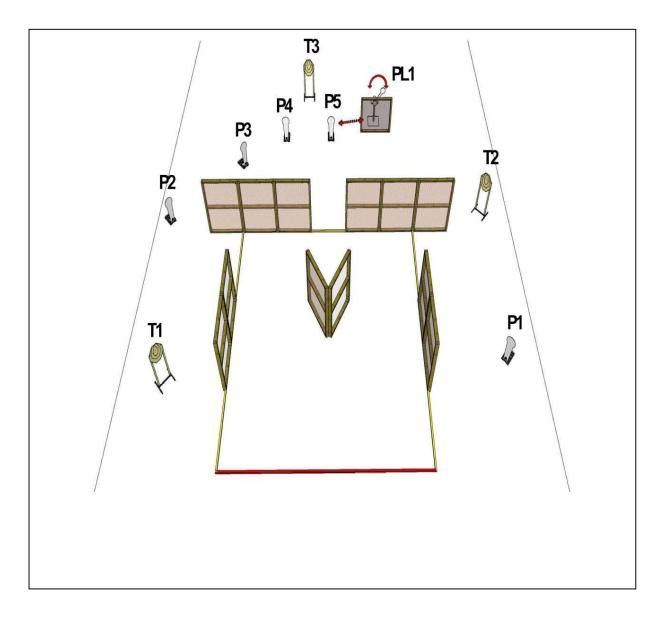
COF	Short Course				STAGE			
					10			
Targota	IPSC Targets	IPSC Mini-Targets	IPSC Poppers	IPSC Mini-Poppers	IPSC Metal Plates			
Targets	4	-	-	2	2			
Rounds to	1	12		60				
be Scored	-	LZ	points	00				
Gun ready Condition								
Start Position	Standing anyw	/here in area						
Start Signal	Audible signal							
Procedure	At the start sig	At the start signal engage targets						
Remarks	IPSC popper P	1 activates mov	ing target T4 as	indicated. Targe	et stays visible.			



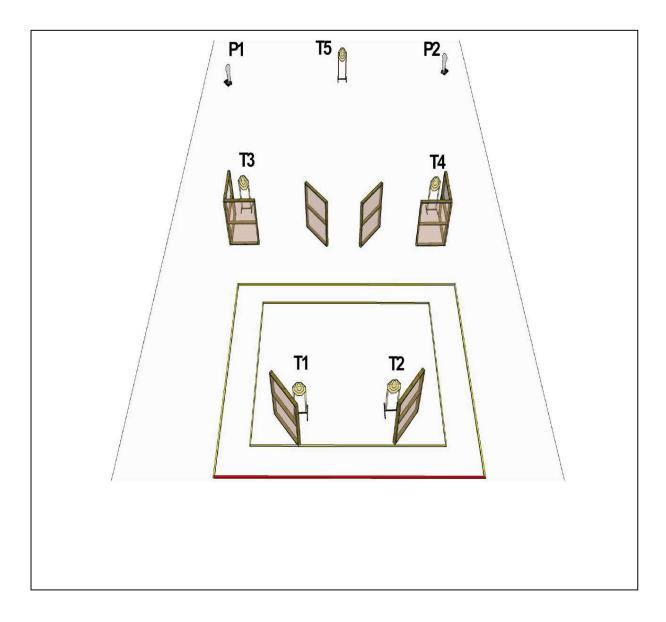
COF	Short Course				STAGE 11			
					11			
Targots	IPSC Targets	IPSC Mini-Targets	IPSC Poppers	IPSC Mini-Poppers	IPSC Metal Plates			
Targets	4	-	-	3	-			
Rounds to	1	11 Max 55						
be Scored	1	.1	points		5			
Gun ready Condition								
Start Position	Standing in are	Standing in area on mark. Heels touching the mark						
Start Signal	Audible signal							
Procedure	At the start sig	At the start signal engage targets						
	IPSC popper P2	PSC popper P2 activates moving target T3, IPSC popper P3 activates						
Remarks	moving target	T4, as indicated	l. Targets stays	visible.				



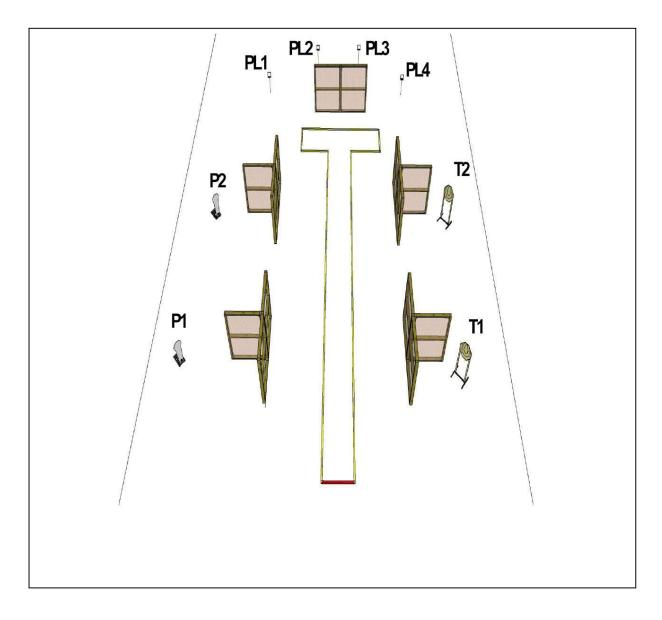
COF	Medium Course				STAGE 12
Targets	IPSC Targets	IPSC Mini-Targets	IPSC Poppers	IPSC Mini-Poppers	IPSC Metal Plates
	11	-	-	-	-
Rounds to	22		Max	110	
be Scored			points		
Gun ready Condition					
Start Position	Standing in area on mark. Heels touching the mark				
Start Signal	Audible signal				
Procedure	At the start signal engage targets				
Remarks					



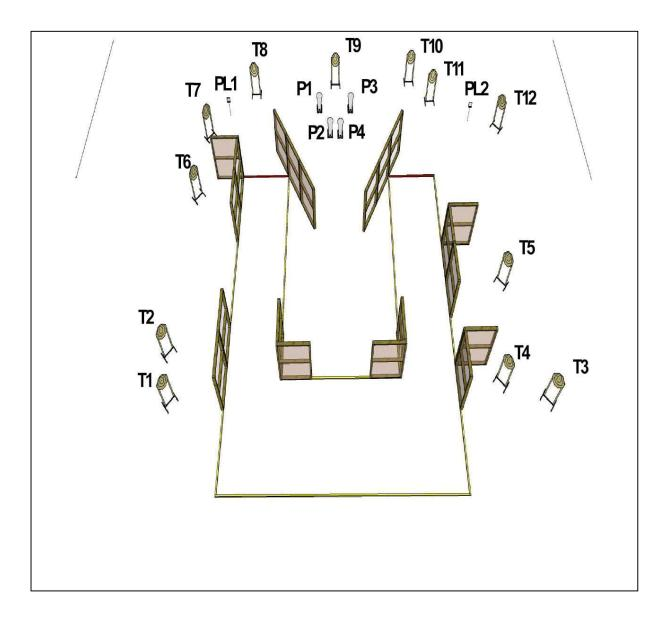
COF	Short Course				STAGE 13	
Targets	IPSC Targets	IPSC Mini-Targets	IPSC Poppers	IPSC Mini-Poppers	IPSC Metal Plates	
	3	-	-	5	1	
Rounds to	12		Max	60		
be Scored			points			
Gun ready Condition						
Start Position	Standing in area on mark. Heels touching the mark					
Start Signal	Audible signal					
Procedure	At the start signal engage targets					
	IPSC popper P5 activates moving target PL1 as indicated. Target stays					
Remarks	visible.					



COF	Short Course				STAGE 14	
Targets	IPSC Targets	IPSC Mini-Targets	IPSC Poppers	IPSC Mini-Poppers	IPSC Metal Plates	
	5	-	-	2	-	
Rounds to	12		Max	60		
be Scored			points			
Gun ready Condition						
Start Position	Standing in area on mark. Heels touching the mark					
Start Signal	Audible signal					
Procedure	At the start signal engage targets					
Remarks						



COF	Short Course				STAGE
		1	1		15
Targets	IPSC Targets	IPSC Mini-Targets	IPSC Poppers	IPSC Mini-Poppers	IPSC Metal Plates
	2	-	-	2	4
Rounds to	10		Max	50	
be Scored			points		
Gun ready Condition					
Start Position	Standing in area on mark. Heels touching the mark				
Start Signal	Audible signal				
Procedure	At the start signal engage targets				
Remarks	Strong hand only				



COF	Long Course				STAGE 16	
Targets	IPSC Targets	IPSC Mini-Targets	IPSC Poppers	IPSC Mini-Poppers	IPSC Metal Plates	
	12	-	-	4	2	
Rounds to	30		Max	150		
be Scored			points			
Gun ready Condition						
Start Position	Standing in area on mark, left or right					
Start Signal	Audible signal					
Procedure	At the start signal engage targets					
Remarks						